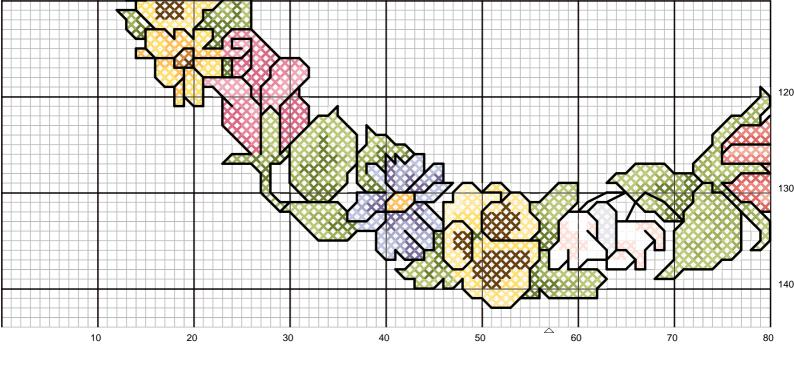
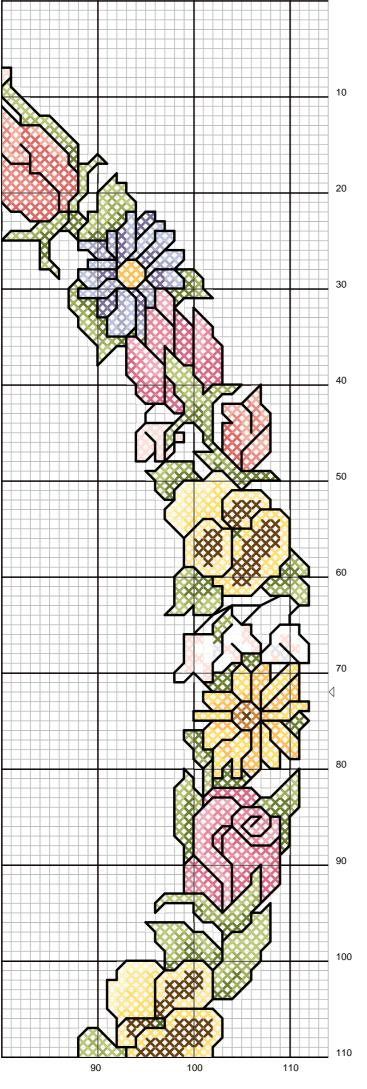
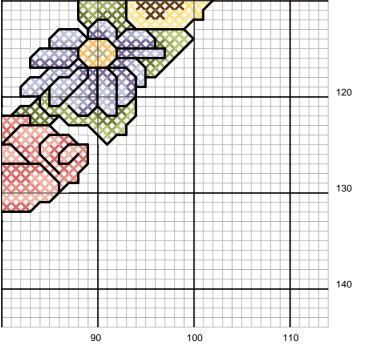


Oval Floral Border by Cathy Livingston Just CrossStitch Magazine





Oval Floral Border by Cathy Livingston Just CrossStitch Magazine



Oval Floral Border

Author:Cathy LivingstonGrid Size:114W x 144HCloth Count:16Fabric:7,13" W x 9," H (110 x 140 stitches)

Legend: DMC Stranded Cotton / DMC Metallic / DMC Rayon (strands)							
	0//	white (2)		3354 / /	dusty rose - It (2)		3746 / / blue violet - dk (2)
	225 / /	shell pink - ul vy lt (2)		745 / /	yellow - It pl (2)		801 / / coffee brown - dk (2)
	762 / /	pearl grey - vy lt (2)		744 / /	yellow - pl (2)		3013 / / khaki green - It (2)
	351 / /	coral (2)		743 / /	yellow - md (2)		471 / / avocado green - vy lt (2)
	352 / /	coral -It (2)		742 / /	tangerine - It (2)		470 / / avocado green - It (2)
	353 / /	peach flesh - It (2)		976 / /	golden brown - md (2)		937 / / avocado green - md (2)
	3731 / /	dusty rose - vy dk (2)		341 / /	blue violet - It (2)		936 / / avocado green - vy dk (2)
	3733 / /	dusty rose (2)		340 / /	blue violet - md (2)		
Packetitebas: DMC Stranded Catton / DMC Matallia / DMC Payon (strande)							

Backstitches: DMC Stranded Cotton / DMC Metallic / DMC Rayon (strands)

Instructions:

Oval Floral Border

Pattern Disk: The Just Cross Stitch Floral Disk

Designed By: Cathy Livingston

This pattern was displayed in the March/April 1991 issue of Just Cross Stitch.

A variety of colorful blooms from nature's glorious garden are re-created in stitches in this pair of lovely designs. Specially created for use in accessory pieces from Sudberry Hose, these floral renditions will add unique accents wherever they're displayed. Whether you stitch both designs for your own hope chest, for someday, or choose your favorite as a gift for a very special friend who will soon marry, these pieces are sure to become treasured favorites.

 Fabric:
 32-count white Irish Linen from Charles Craft, Inc.

 Stitch Count:
 140H x 110W

 Design Size:
 32-count 8 3/4" x 6 7/8"

Instructions: Cross stitch over two threads using two strands of floss. When two colors are bracketed together, use one strand of each.

Note: This project was designed for oval mirror

Backstitch Instructions:

936/6269/269Leaves overlapping rosebuds976/2308/309black-eyed susan318/8511/399lily of the valley434/5000/370pansies333/----/119purple asters350/3011/11coral rosebuds3350/3004/69pink rosebuds936/6269/269remaining leaves and stems